

SMO TYPE STEEL DRUMS - DIN 46395



SIZE RANGE

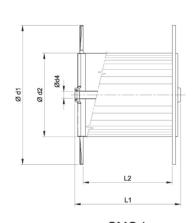
- Ref. DIN 46395
- Ref. Customers': Special requirements

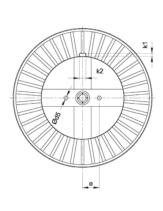
TECHNICAL PROPERTIES

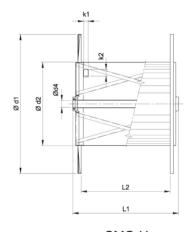
- Manufactured from high quality steel plates and tubes
- Welded by MIG/MAG process

OPTIONS

- Special design to meet customers' request
- Heat treatment on bosses
- Changeable hubs for pintle bores
- Finish painting acc. to customer request







SMO-L SMO-H

